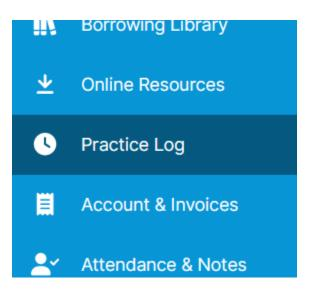
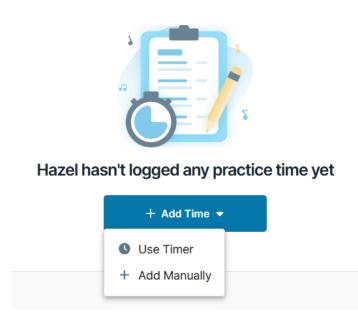
How to Manually Add Practice Time

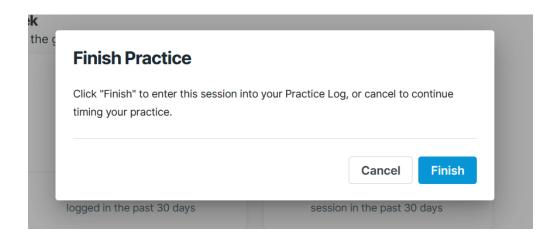


1. Navigate to "Practice Log" from the main menu on the left



2. Click the "Add Time" button in the toolbar, and "Use Timer."





3. Use the pause/play button as many times as you need, and click the checkmark to finish.

	Duration	
₫ 2/24/2023	1	Minute
Notes Optional		
Attechmente Onlinei		
Attachments Optional	0	
Attachments Optional	Drag and drop your file	
Attachments Optional	Drag and drop your file or	
Attachments Optional	Drag and drop your file	
	Drag and drop your file or	

3. Click "Save" to add the entry to the Practice Log